ThermoSpan EPS

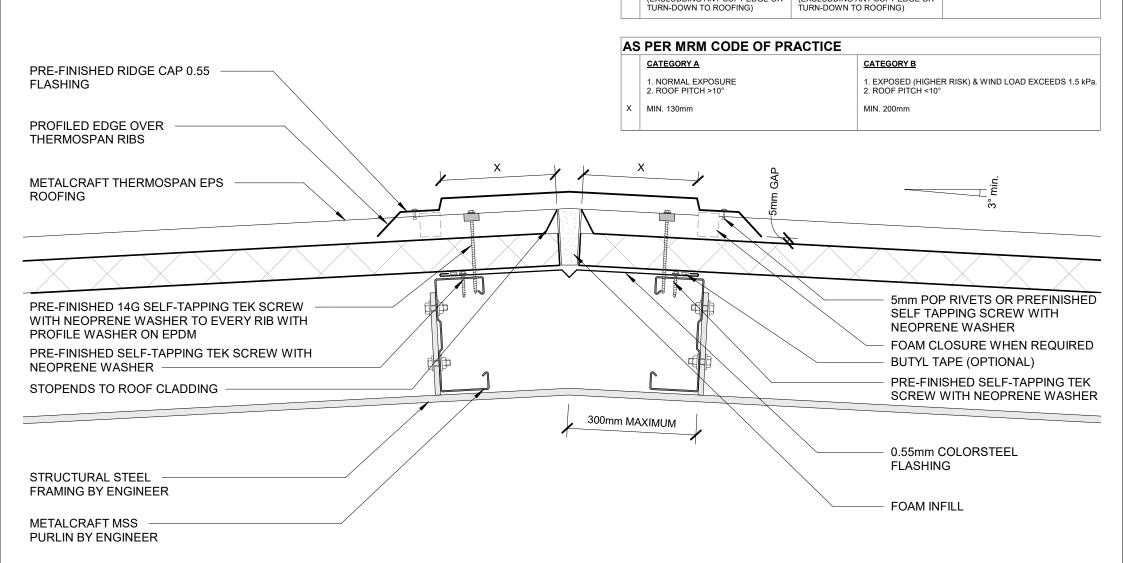
DETAIL LIST Revision Date 00 / 24 **COVER SHEET** 01 / 24 30.01.2023 **RIDGE DETAIL 01** 1.2 02 / 24 **RIDGE DETAIL 02** 1.0 30.01.2023 **HEAD FLASHING DETAIL** 03 / 24 3.0 30.01.2023 04 / 24 **SAW TOOTH SOFFIT DETAIL 01** 1.0 30.01.2023 05 / 24 **SAW TOOTH SOFFIT DETAIL 02** 1.0 30.01.2023 06 / 24 **EAVES GUTTER DETAIL** 2.1 30.01.2023 07 / 24 **INSULATED GUTTER** 2.1 30.01.2023 **INSULATED BOX GUTTER** 2.1 30.01.2023 08 / 24 09 / 24 **BARGE WITH PROFILED CLADDING 01** 30.01.2023 1.0 10 / 24 **BARGE WITH PROFILED CLADDING 02** 1.0 30.01.2023 11 / 24 **BARGE CAPPING DETAIL** 1.2 30.01.2023 12 / 24 **BARGE/PARAPET DETAIL** 1.2 30.01.2023 13 / 24 **END LAP DETAIL** 1.2 30.01.2023 14 / 24 **GUTTER DETAIL 01** 1.0 30.01.2023 15 / 24 **GUTTER DETAIL 02** 1.0 30.01.2023 30.01.2023 16 / 24 **EXPANSION STEP DETAIL** 1.2 17 / 24 **CANTILEVER BARGE CAPPING DETAIL 01** 1.0 30.01.2023 18 / 24 **CANTILEVER BARGE CAPPING DETAIL 02** 1.0 30.01.2023 19 / 24 SKYLIGHT PANEL DETAIL (OPTIONAL) 2.1 30.01.2023 20 / 24 **INSULATED PENETRATION DETAIL** 2.1 30.01.2023 2.0 21 / 24 SIDE LAP DETAIL 30.01.2023 22 / 24 **FASCIA AND BARGE FLASHING DIMENSIONS** 1.2 30.01.2023 23 / 24 SIDE BARGE FLASHING DIMENSIONS 1.2 30.01.2023 1.2 24 / 24 PANEL PROFILE AND SIZE 30.01.2023

COMMERCIAL ROOFING





AS PER E2/ASI SITUATION 1 SITUATION 2 SITUATION 3 1. LOW, MEDIUM, HIGH WIND 1. ALL ROOF PITCHES IN VERY 1. FOR ALL ROOF PITCHES IN ZONES, WHERE ROOF PITCH ≥ 10° HIGH WIND ZONE EXTRA HIGH WIND ZONES 2. LOW, MEDIUM, HIGH WIND ZONES WHERE ROOF PITCH ≤ 10° MIN. 130mm MIN. 200mm (EXCLUDDING ANY SOFT EDGE OR (EXCLUDDING ANY SOFT EDGE OR





DISCLAIMER

All details are to be used for indicative purposes only and the designer should consult both the MRM code of practice version 3.0/(2022 - current at time of drawing revision), E2 and all other relevant building codes.

Details of the supporting mechanisms are indicative only. Compliance of the supporting mechanisms is the responsibility of the designer

ThermoSpan EPS

Rev. 1.2

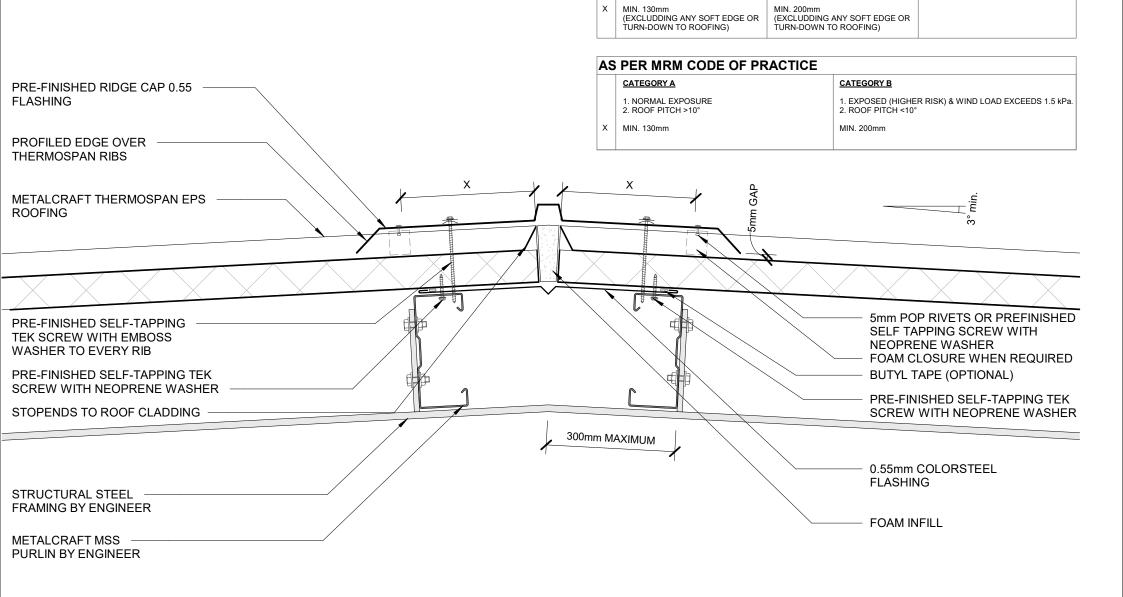
RIDGE DETAIL 01

COMMERCIAL ROOFING

Reference CREPS

Date 30.01.2023

Scale 1:5



AS PER E2/ASI **SITUATION 1**

> 1. LOW, MEDIUM, HIGH WIND ZONES, WHERE ROOF PITCH ≥ 10°

Metalcraft **Insulated Panels** www.metalcraftgroup.co.nz

All details are to be used for indicative purposes only and the designer should consult both the MRM code of practice version 3.0/(2022 - current at time of drawing revision), E2 and all other relevant building

Details of the supporting mechanisms are indicative only. Compliance of the supporting mechanisms is the responsibility of the designer

ThermoSpan EPS

Rev. 1.0

SITUATION 2

HIGH WIND ZONE

1. ALL ROOF PITCHES IN VERY

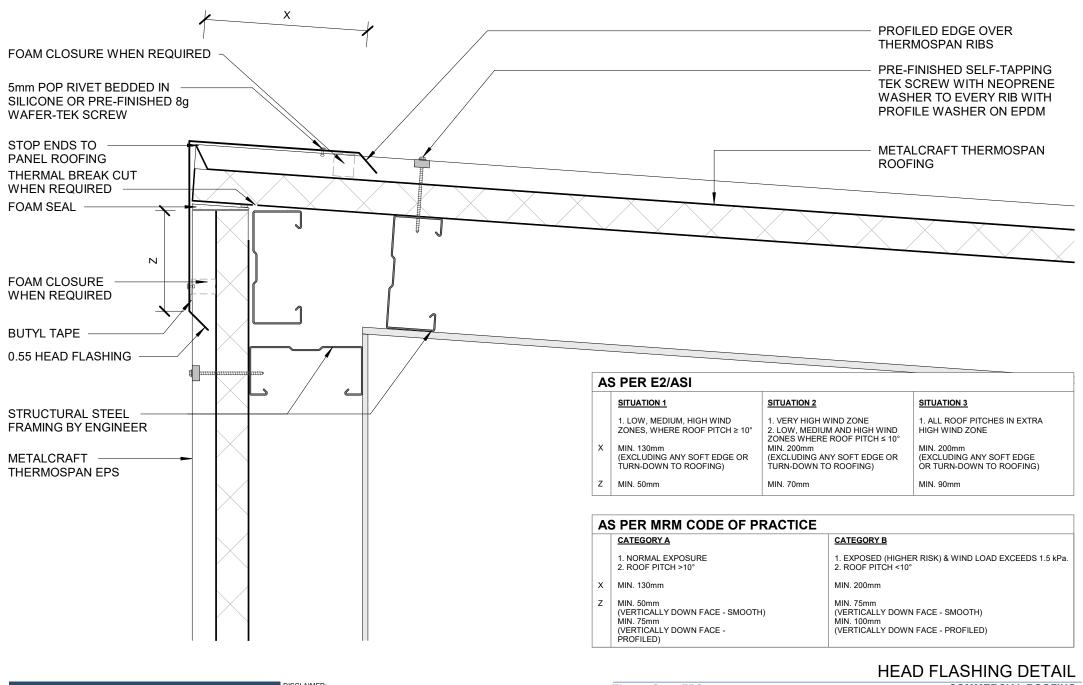
2. LOW, MEDIUM, HIGH WIND ZONES WHERE ROOF PITCH ≤ 10° **SITUATION 3**

1. FOR ALL ROOF PITCHES IN

EXTRA HIGH WIND ZONES

RIDGE DETAIL 02 COMMERCIAL ROOFING

Date 30.01.2023 Scale 1:5 Reference CREPS



All details are to be used for indicative purposes only and the designer should consult both the MRM code of practice version 3.0/(2022 - current at time of drawing revision), E2 and all other relevant building

Details of the supporting mechanisms are indicative only. Compliance of the supporting mechanisms is the responsibility of the designer

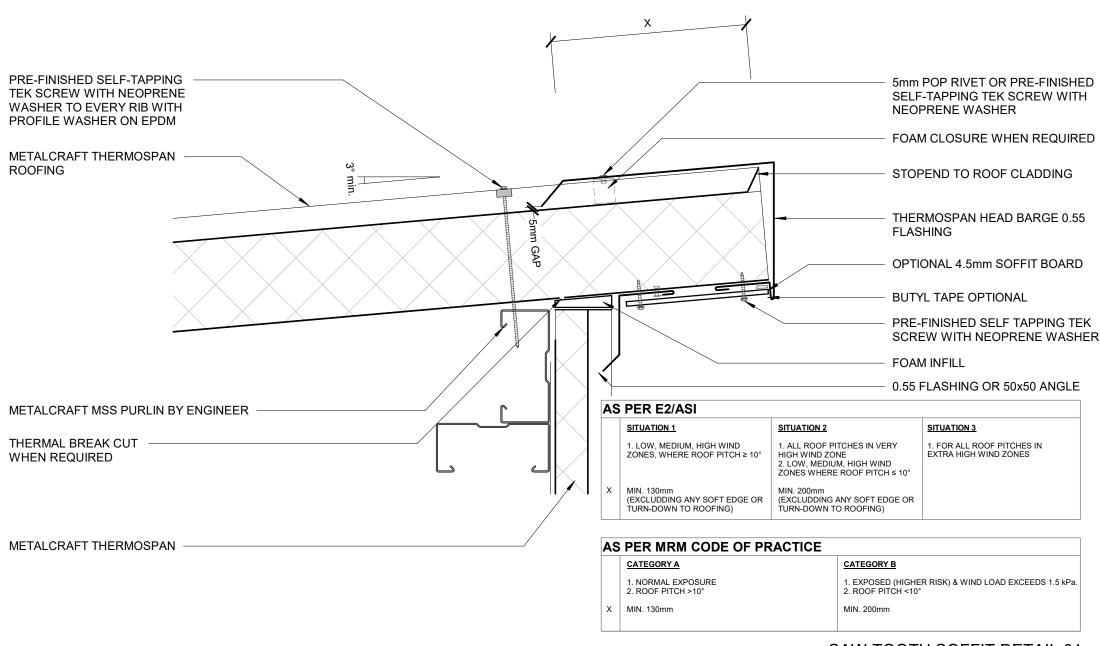
ThermoSpan EPS

Rev. 3.0

COMMERCIAL ROOFING

Date 30.01.2023 Reference CREPS

Scale 1:5



DISCLAIMER:

All details are to be used for indicative purposes only and the designer should consult both the MRM code of practice version 3.0/(2022 - current at time of drawing revision), E2 and all other relevant building codes.

Details of the supporting mechanisms are indicative only. Compliance of the supporting mechanisms is the responsibility of the designer

SAW TOOTH SOFFIT DETAIL 01

Reference CREPS Date 30.01.2023

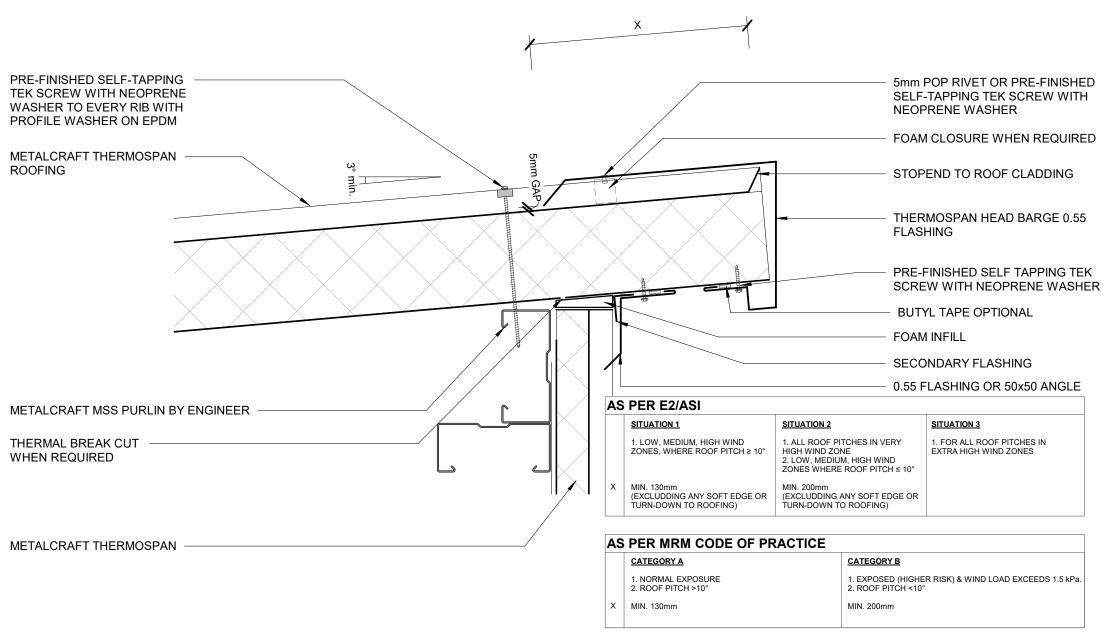
Rev. 1.0

ThermoSpan EPS

Scale 1 : 5

Sheet 04 / 24

COMMERCIAL ROOFING



DISCLAIMER:

All details are to be used for indicative purposes only and the designer should consult both the MRM code of practice version 3.0/(2022 - current at time of drawing revision), E2 and all other relevant building codes.

Details of the supporting mechanisms are indicative only. Compliance of the supporting mechanisms is the responsibility of the designer

SAW TOOTH SOFFIT DETAIL 02

ThermoSpan EPS

Rev. 1.0

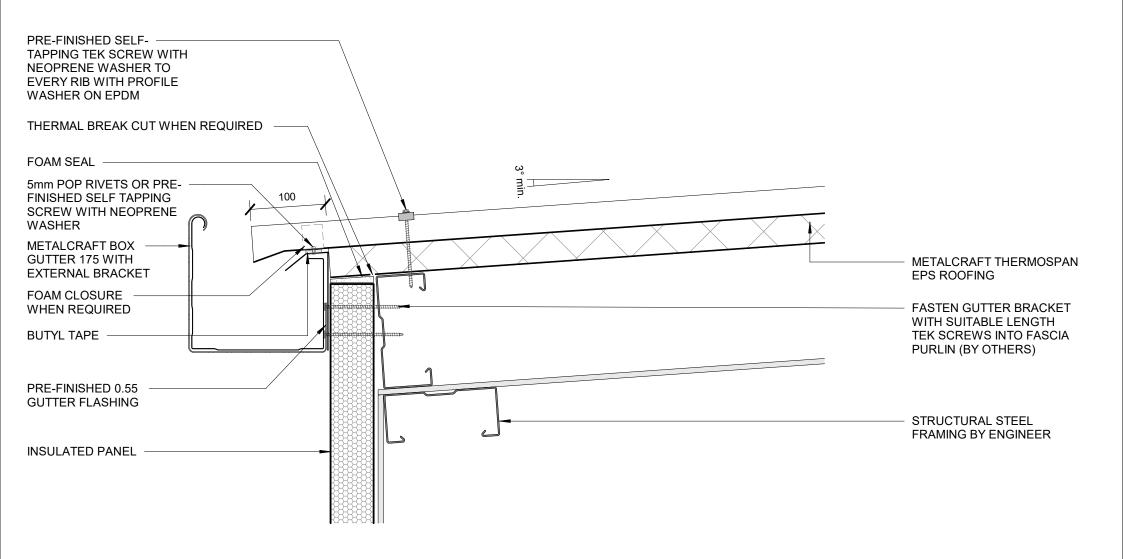
Date 30.01.2023

COMMERCIAL ROOFING

Reference CREPS

Scale 1 : 5

heet 05 / 24





DISCLAIMER:

All details are to be used for indicative purposes only and the designer should consult both the MRM code of practice version 3.0/(2022 - current at time of drawing revision), E2 and all other relevant building codes.

Details of the supporting mechanisms are indicative only. Compliance of the supporting mechanisms is the responsibility of the designer

EAVES GUTTER DETAIL

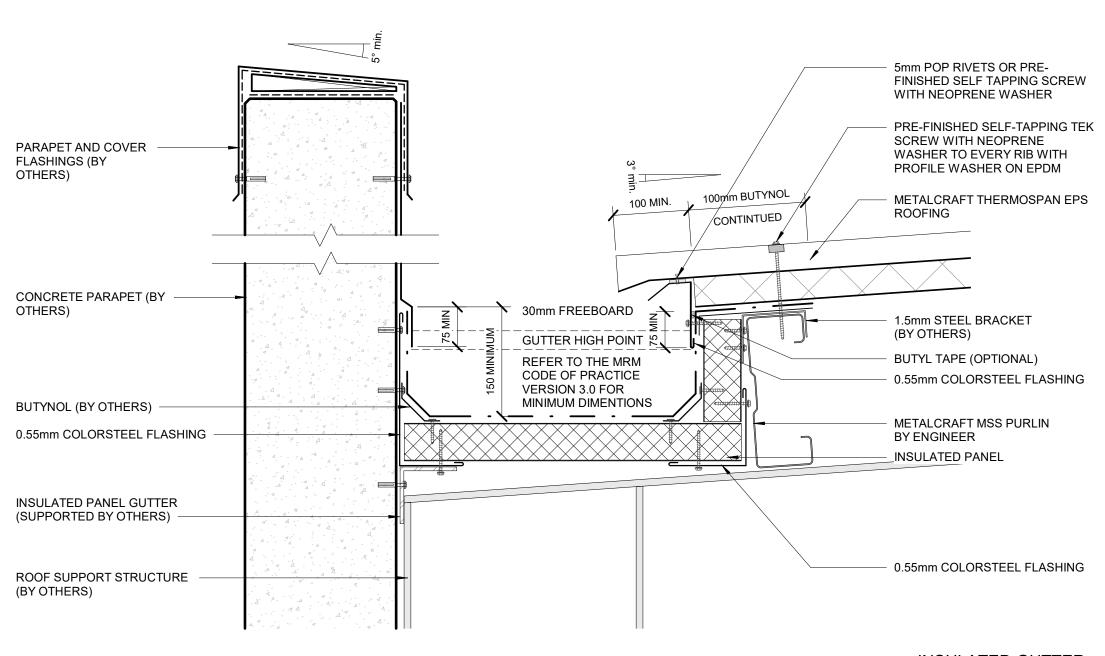
ThermoSpan EPS Rev. 2.1

COMMERCIAL ROOFING

Reference CREPS Date 30.01.2023

Scale 1:5

Sheet **06 / 24**



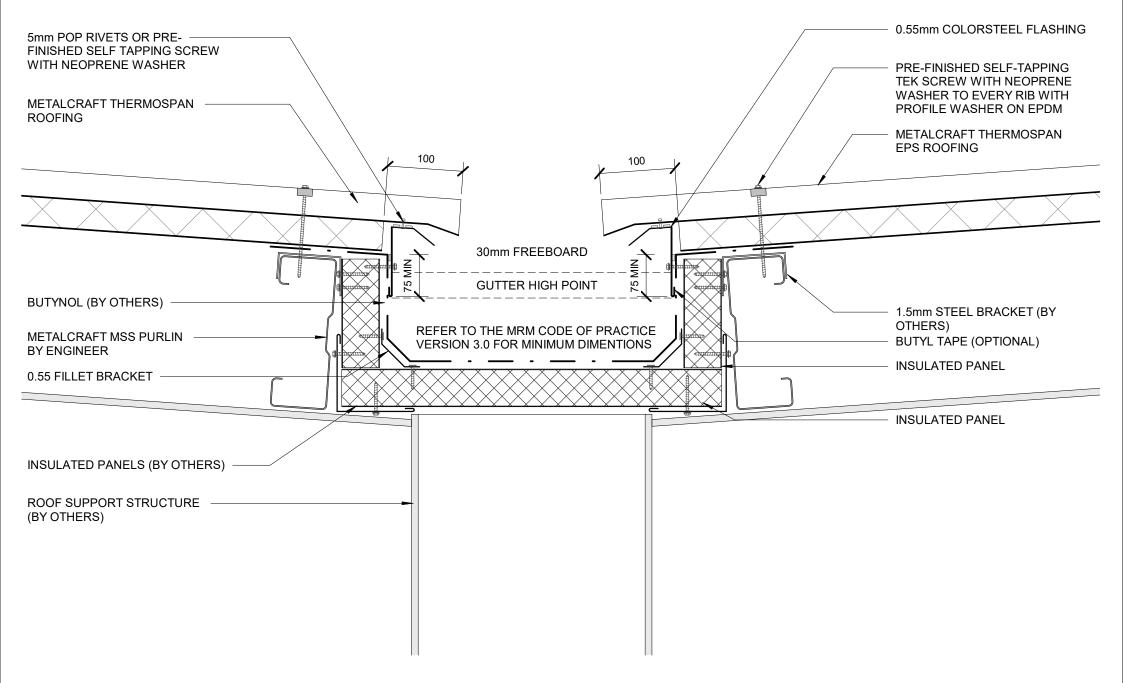
DISCLAIMER

All details are to be used for indicative purposes only and the designer should consult both the MRM code of practice version 3.0/(2022 - current at time of drawing revision), E2 and all other relevant building codes.

Details of the supporting mechanisms are indicative only. Compliance of the supporting mechanisms is the responsibility of the designer

ThermoSpan EPS Rev. 2.1 COMMERCIAL ROOFING

Reference CREPS Date 30.01.2023 Scale 1:5 Sheet 07 / 24





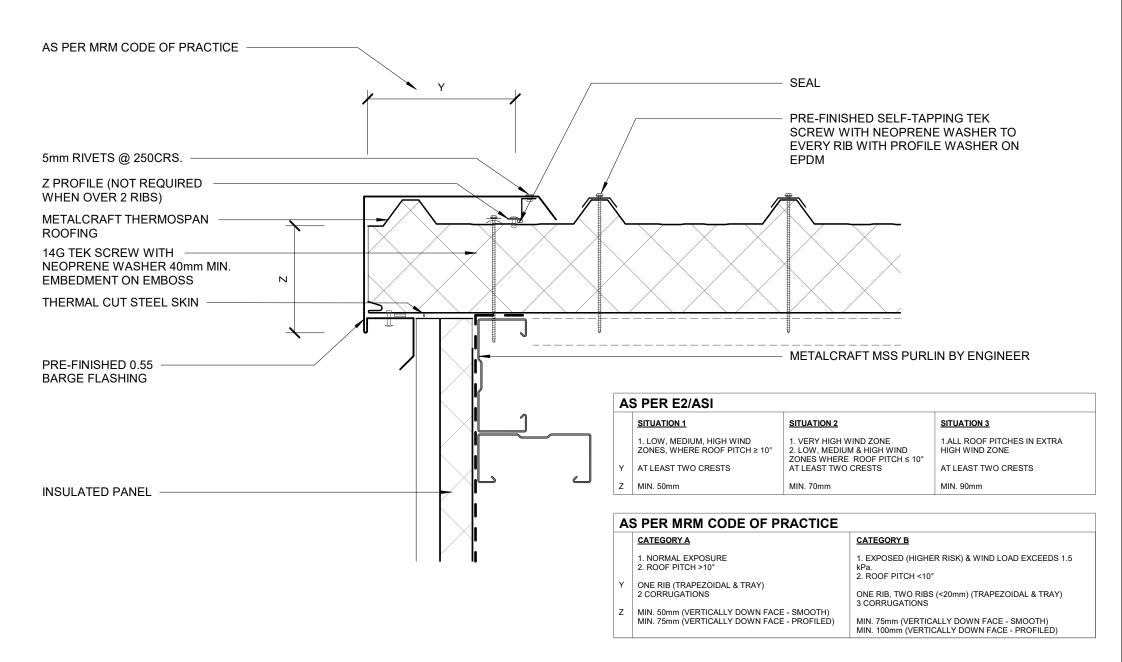
Details of the supporting mechanisms are indicative only. Compliance of the supporting mechanisms is the responsibility of the designer

INSULATED BOX GUTTER

ThermoSpan EPS Rev. 2.1 **COMMERCIAL ROOFING**

Date 30.01.2023 Reference CREPS

Scale 1:5



All details are to be used for indicative purposes only and the designer should consult both the MRM code of practice version 3.0/(2022 - current at time of drawing revision), E2 and all other relevant building

Details of the supporting mechanisms are indicative only. Compliance of the supporting mechanisms is the responsibility of the designer

BARGE WITH PROFILED CLADDING 01

ThermoSpan EPS

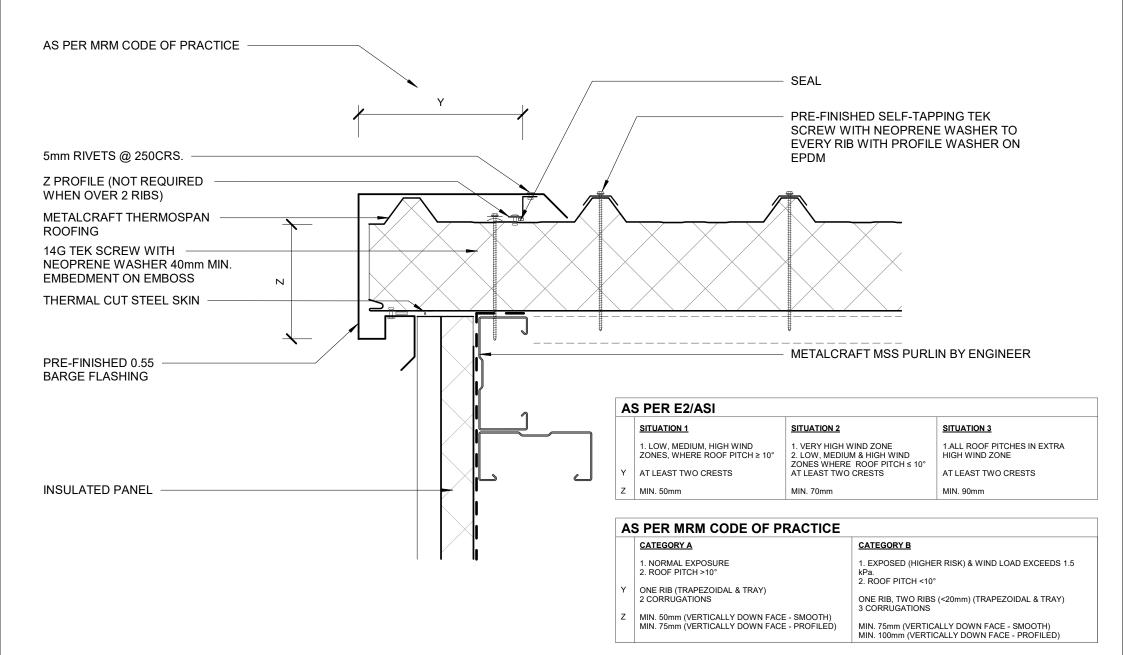
Rev. 1.0

COMMERCIAL ROOFING

Date 30.01.2023 Reference CREPS

09 / 24

Scale 1:5



All details are to be used for indicative purposes only and the designer should consult both the MRM code of practice version 3.0/(2022 - current at time of drawing revision), E2 and all other relevant building

Details of the supporting mechanisms are indicative only. Compliance of the supporting mechanisms is the responsibility of the designer

BARGE WITH PROFILED CLADDING 02

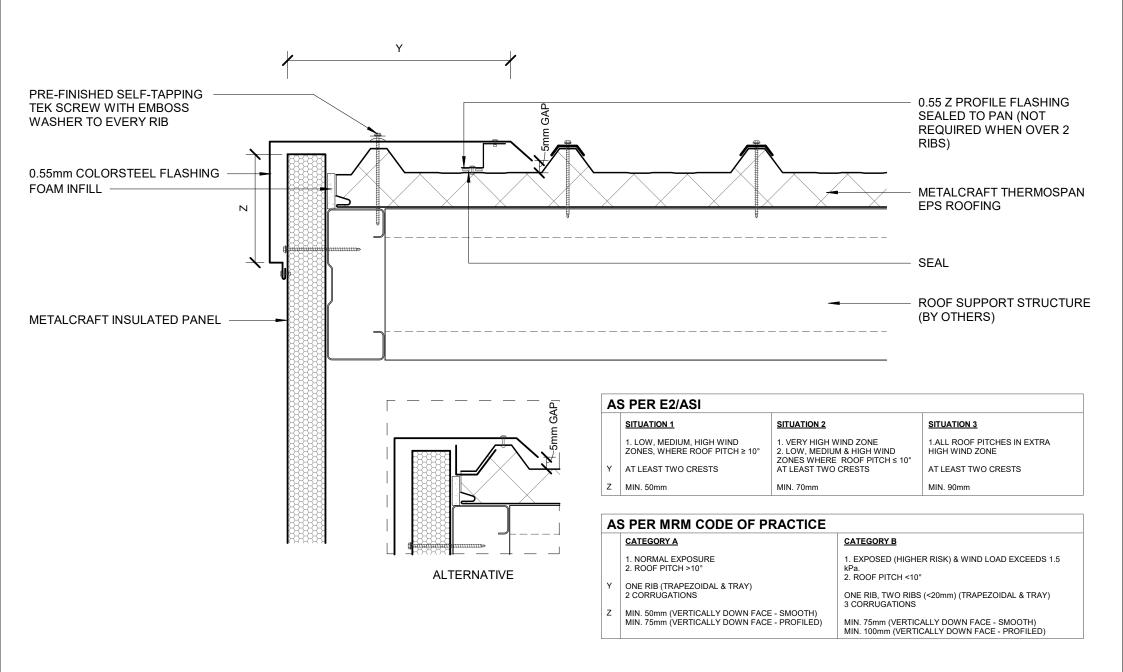
ThermoSpan EPS

Rev. 1.0

COMMERCIAL ROOFING

Reference CREPS

Date 30.01.2023 Scale 1 : 5 Sheet 10 / 24



DISCLAIMER

All details are to be used for indicative purposes only and the designer should consult both the MRM code of practice version 3.0/(2022 - current at time of drawing revision), E2 and all other relevant building codes.

Details of the supporting mechanisms are indicative only. Compliance of the supporting mechanisms is the responsibility of the designer

BARGE CAPPING DETAIL

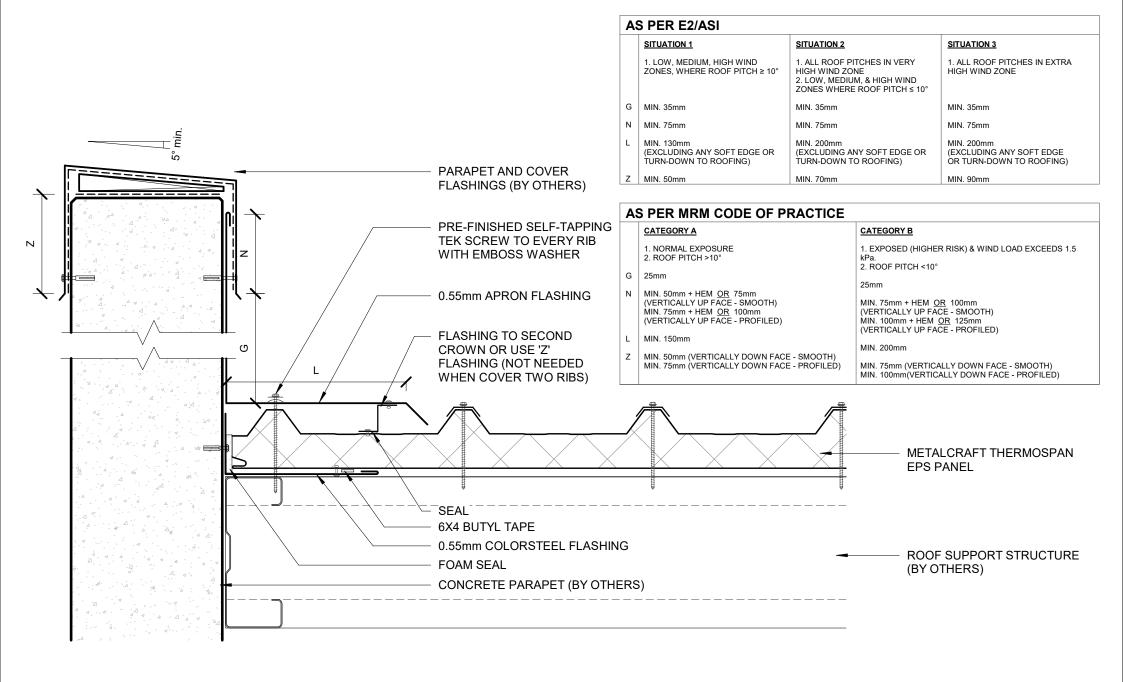
ThermoSpan EPS Rev. 1.2

COMMERCIAL ROOFING

Reference CREPS Date 30.01.2023

Scale 1:5

et 11 / 24





DISCLAIMER

All details are to be used for indicative purposes only and the designer should consult both the MRM code of practice version 3.0/(2022 - current at time of drawing revision), E2 and all other relevant building codes.

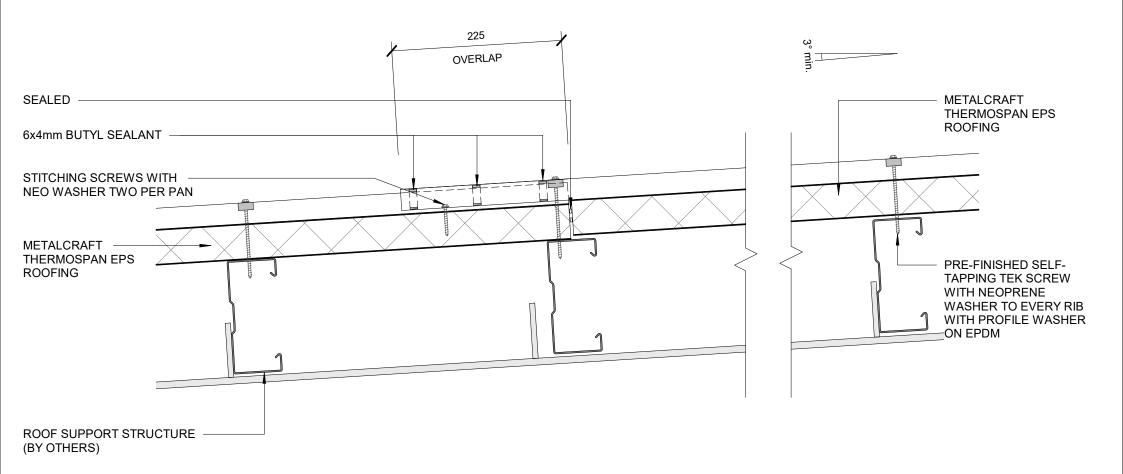
Details of the supporting mechanisms are indicative only. Compliance of the supporting mechanisms is the responsibility of the designer

Reference CREPS Date 30.01.2023

ThermoSpan EPS

Scale 1:5

eet 12 / 24





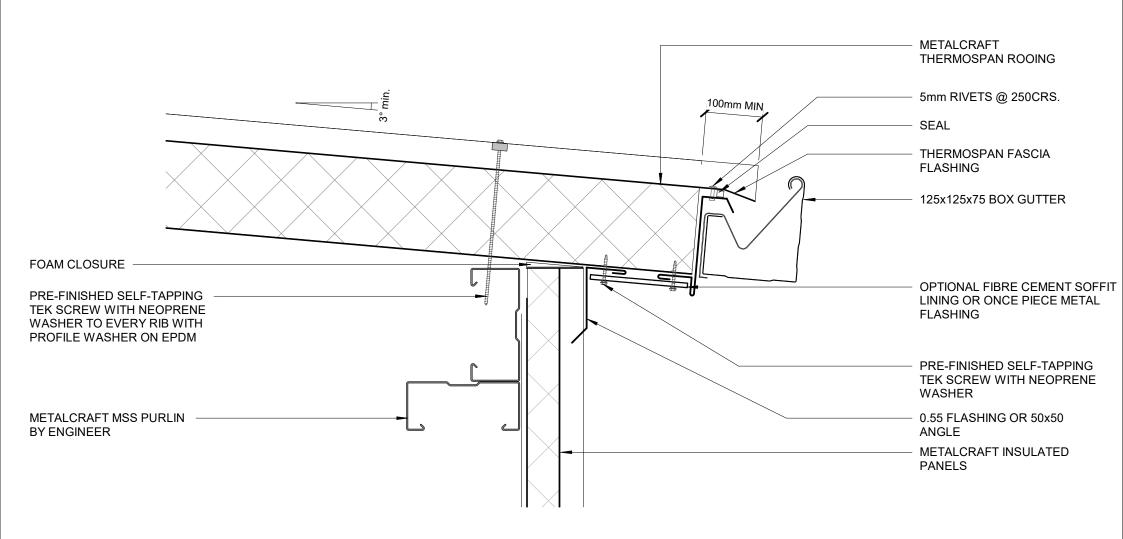
Details of the supporting mechanisms are indicative only. Compliance of the supporting mechanisms is the responsibility of the designer

END LAP DETAIL COMMERCIAL ROOFING ThermoSpan EPS Rev. 1.2

Date 30.01.2023 Reference CREPS

Scale 1 : 5

Sheet 13 / 24





Details of the supporting mechanisms are indicative only. Compliance of the supporting mechanisms is

GUTTER DETAIL 01

Date 30.01.2023 Reference CREPS

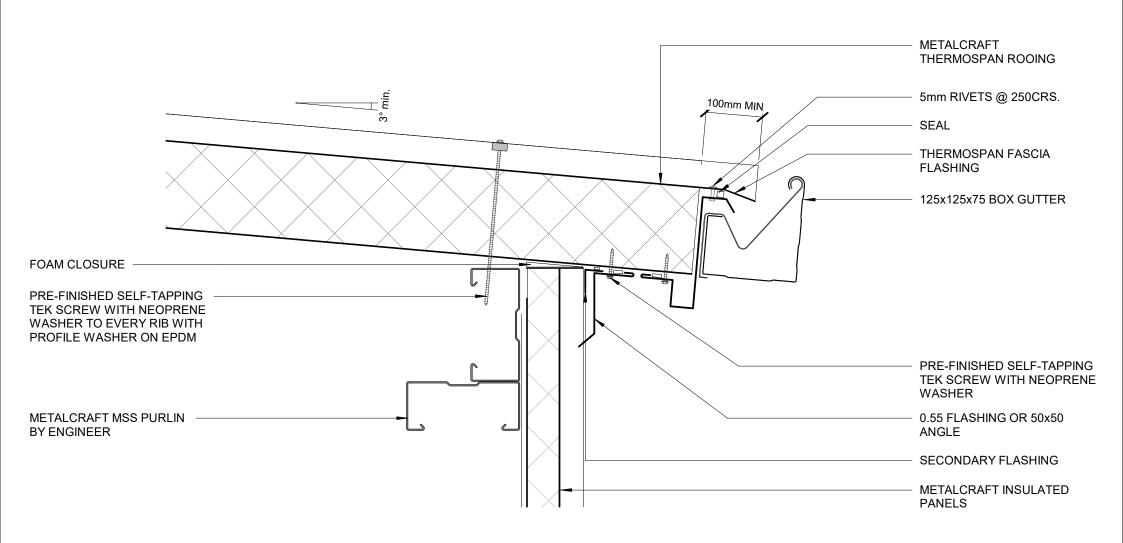
Rev. 1.0

ThermoSpan EPS

Scale 1 : 5

Sheet 14 / 24

COMMERCIAL ROOFING





Details of the supporting mechanisms are indicative only. Compliance of the supporting mechanisms is

GUTTER DETAIL 02

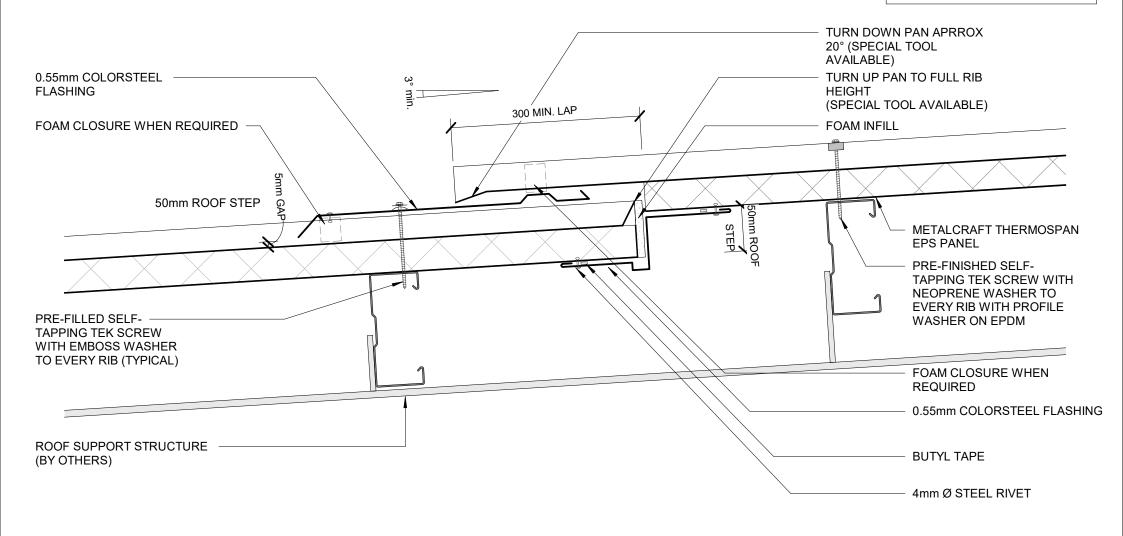
ThermoSpan EPS Rev. 1.0 **COMMERCIAL ROOFING**

Date 30.01.2023 Reference CREPS

Scale 1 : 5

Sheet 15 / 24

DETAIL RECOMMENDED WHERE **ROOF RUNS EXCEED 16m**





DISCLAIMER:
All details are to be used for indicative purposes only and the designer should consult both the MRM code of practice version 3.0/(2022 - current at time of drawing revision), E2 and all other relevant building

Details of the supporting mechanisms are indicative only. Compliance of the supporting mechanisms is the responsibility of the designer

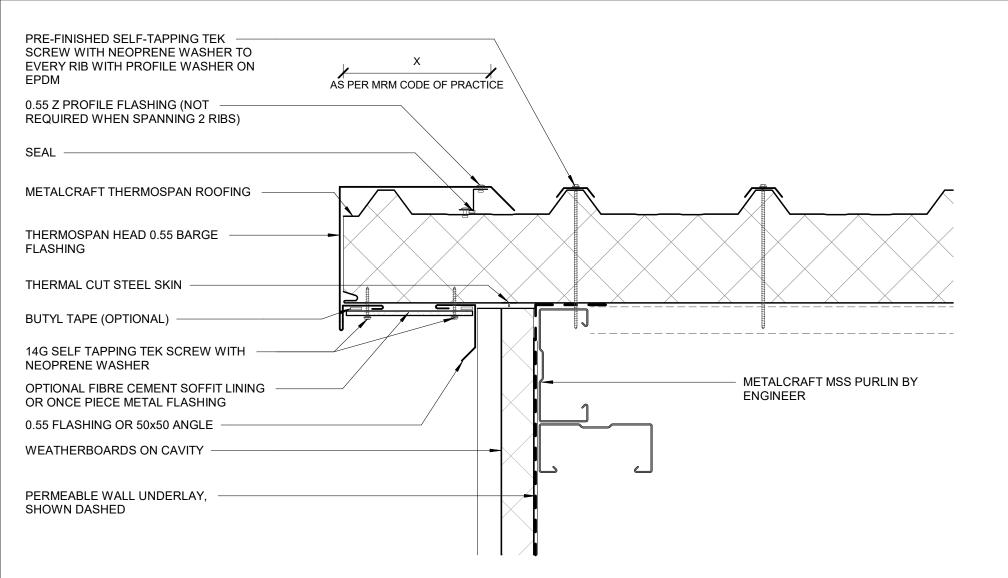
EXPANSION STEP DETAIL

ThermoSpan EPS Rev. 1.2 **COMMERCIAL ROOFING**

Date 30.01.2023 Reference CREPS

Scale 1 : 5

Sheet 16 / 24





Details of the supporting mechanisms are indicative only. Compliance of the supporting mechanisms is the responsibility of the designer

CANTILEVER BARGE CAPPING DETAIL 01

ThermoSpan EPS

Rev. 1.0

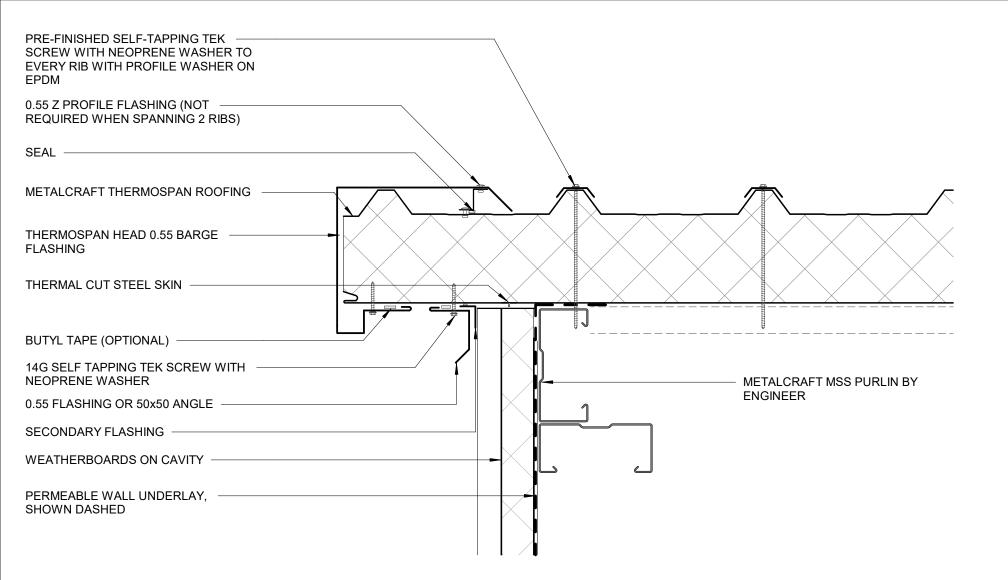
COMMERCIAL ROOFING

Reference CREPS

Date 30.01.2023

Scale 1:5

Sheet 17 / 24





Details of the supporting mechanisms are indicative only. Compliance of the supporting mechanisms is the responsibility of the designer

CANTILEVER BARGE CAPPING DETAIL 02

ThermoSpan EPS

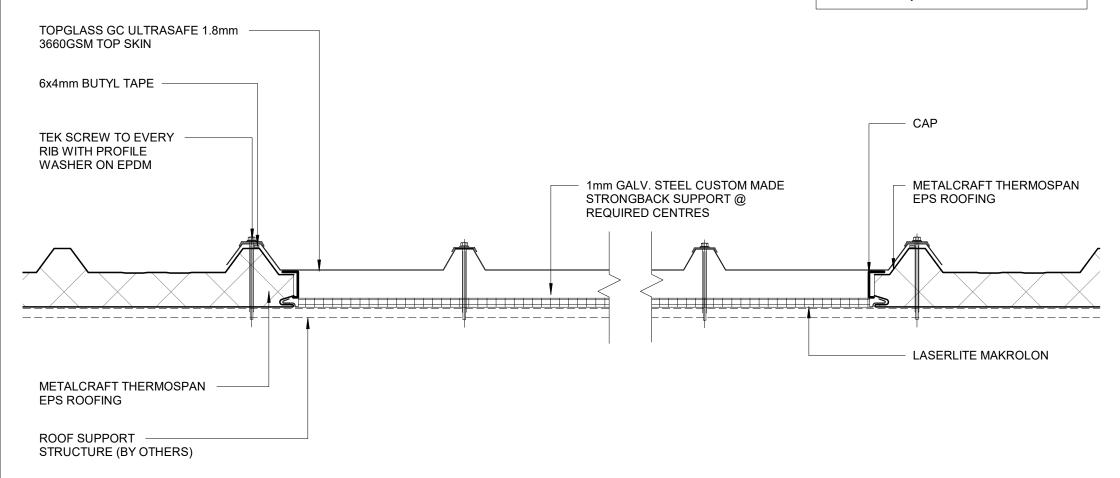
Rev. 1.0

COMMERCIAL ROOFING

Reference CREPS

Date 30.01.2023 Scale 1:5 Sheet 18 / 24

- ALSYNITE RECOMMEND CONTINUOUS RUN FROM RIDGE TO GUTTER
- R-VALUE OF ROOFLIGHT =0.57
- NO SAFETY MESH REQUIRED
- FOR MORE INFORMATION REFER www.alsynite.co.nz





Details of the supporting mechanisms are indicative only. Compliance of the supporting mechanisms is the responsibility of the designer

SKYLIGHT PANEL DETAIL (OPTIONAL)

Scale 1 : 5

ThermoSpan EPS

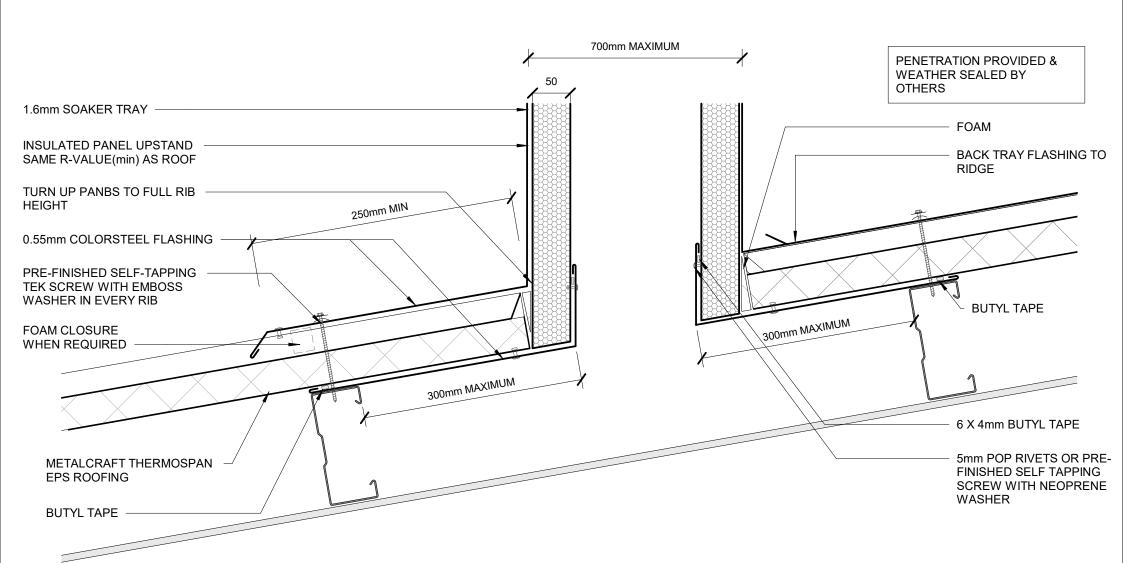
Rev. 2.1

COMMERCIAL ROOFING

Reference CREPS

Date 30.01.2023

Sheet 19 / 24





Details of the supporting mechanisms are indicative only. Compliance of the supporting mechanisms is

INSULATED PENETRATION DETAIL

ThermoSpan EPS

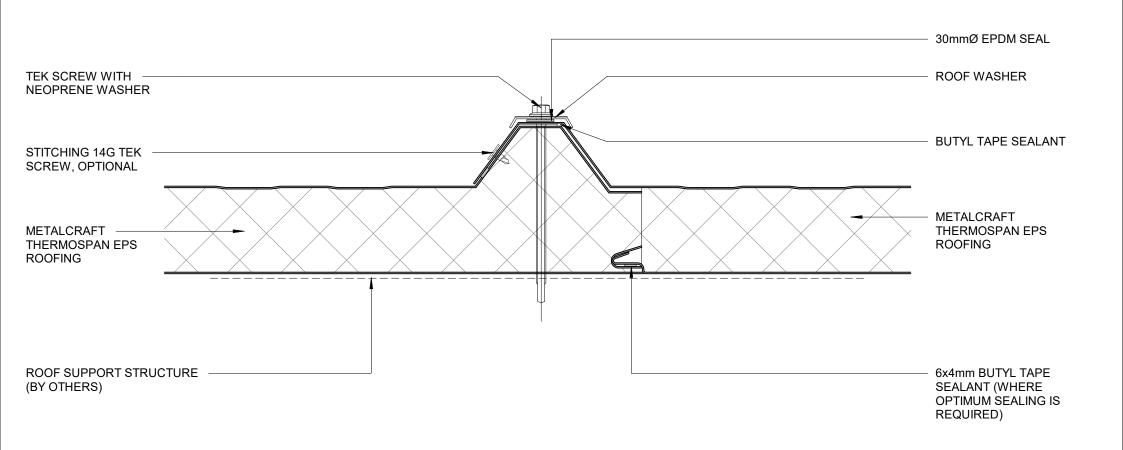
Rev. 2.1

COMMERCIAL ROOFING

Reference CREPS

Date 30.01.2023

Scale 1 : 5



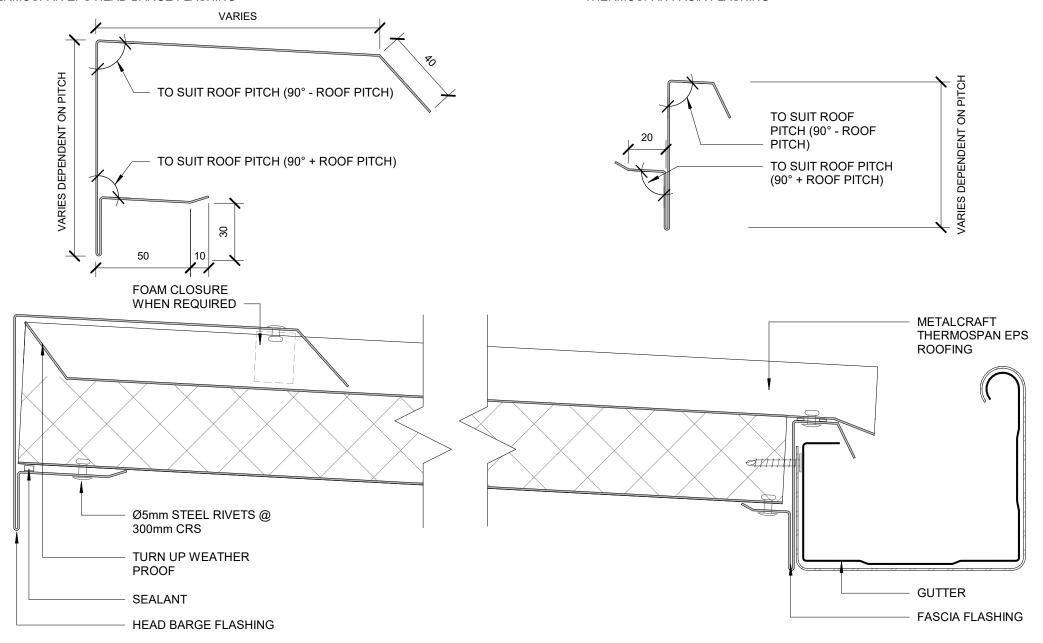


Details of the supporting mechanisms are indicative only. Compliance of the supporting mechanisms is

SIDE LAP DETAIL ThermoSpan EPS Rev. 2.0 **COMMERCIAL ROOFING**

Date 30.01.2023 Scale 1:2 Reference CREPS

Sheet 21 / 24



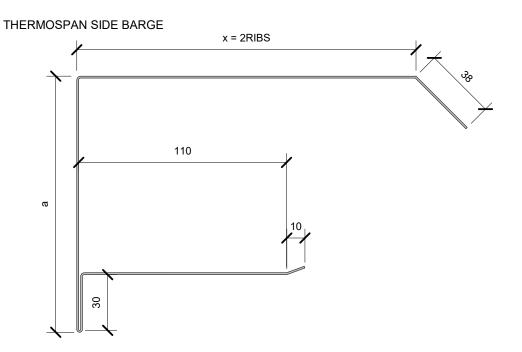


Details of the supporting mechanisms are indicative only. Compliance of the supporting mechanisms is the responsibility of the designer

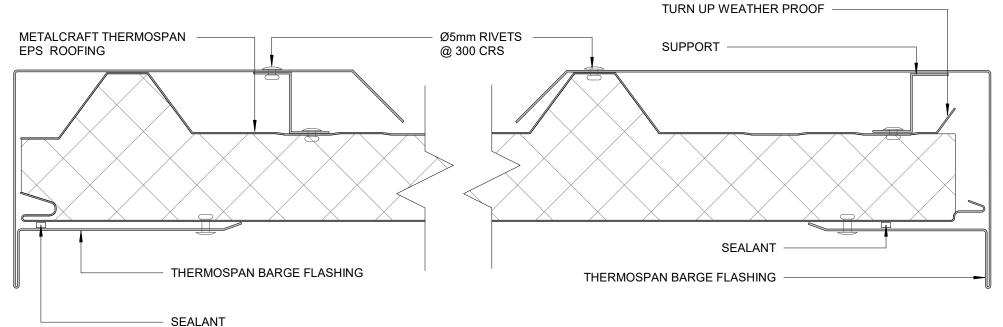
FASCIA AND BARGE FLASHING DIMENSIONS

ThermoSpan EPS Rev. 1.2 **COMMERCIAL ROOFING**

Date 30.01.2023 Reference CREPS Scale 1:2



SIDE BARGE	
Thermospan thickness	Flashing Height (a)
50mm	115mm
75mm	140mm
100mm	165mm
125mm	190mm
150mm	215mm
200mm	265mm
250mm	315mm





Details of the supporting mechanisms are indicative only. Compliance of the supporting mechanisms is the responsibility of the designer

SIDE BARGE FLASHING DIMENSIONS

ThermoSpan EPS Rev. 1.2 **COMMERCIAL ROOFING**

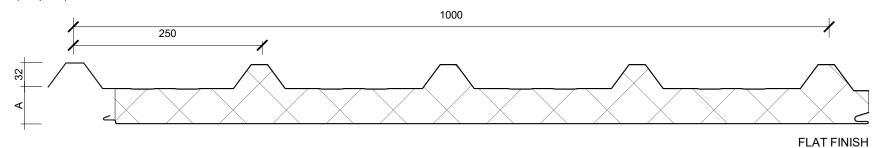
Date 30.01.2023 Reference CREPS

Scale 1:2

Sheet 23 / 24

THERMOSPAN EPS

A = 50, 75, 100,125,150, 200, 250



SCALE @ 1:5

INTERNAL LINER FINISHES

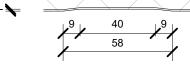
SCALE @ 1:2

SILKLINE FINISH

RIBBED FINISH











PANEL PROFILE AND SIZE

DISCLAIMER:
All details are to be used for indicative purposes only and the designer should consult both the MRM code of practice version 3.0/(2022 - current at time of drawing revision), E2 and all other relevant building

Details of the supporting mechanisms are indicative only. Compliance of the supporting mechanisms is the responsibility of the designer

Rev. 1.2

ThermoSpan EPS

COMMERCIAL ROOFING